DRAWERED SANDWICH PREP. TABLE BACK MOUNTED CONDENSING UNIT



EPBNR2-D4





Refrigeration System

- · Back mounted, self-contained and fully detachable Blizzard R290 condensing unit uses environmentally friendly, EPA-compliant R290 refrigerant with zero (0) Ozone Depletion Potential (ODP) and three (3) Global Warming Potential (GWP). Blizzard R290 is easily replaceable and requires no on-site brazing.
- · Front air breathing for flexibility in installation.
- · Electronically commutated (ECM) fan motors achieve rapid cooling with less energy consumption.
- · Full-length air duct ensures optimal cold air circulation.
- · Time-initiated and temperature-terminated auto defrost cycle for seamless operation.
- · Large capacity, corrosion-resistant condenser and evaporator coils.
- · Self-maintaining, energy-efficient condensate drain pan requires no external drains or electric heaters.
- · High performance, auto-reverse condenser fan motor supports compressor ventilation and condenser coil cleaning.
- · Pressure relief devices allow rapid cabinet re-entry.
- · Pre-wired and ready to plug, 115V/60Hz/1Ph, NEMA 5-15P.

Cabinet Construction

- · Heavy duty stainless steel interior / exterior with rounded corners for a hazard-free workspace.
- · Open spaced interior with no walls between cabinet compartments.
- · Vented stainless steel panel between top pan area and cabinet catches food debris.
- · 16 gauge, high quality stainless steel worktop, lid and hood.
- · Galvanized steel bottom and rear.
- · 2.5" thick high density polyurethane insulation.
- · Four 5" swivel casters with locks on front set.

- · Heavy-duty stainless steel interior / exterior.
- · 2.5" thick high-density polyurethane insulation.
- · Snap-in magnetic gaskets for ease of cleaning.
- · High strength, recessed handles
- · Thick gauge, stainless steel drawer frames with low-friction ball bearings.
- · Drawer pans not included. See table for drawer pan capacity.

Preparation Area

- · NSF certified polycarbonate 6" deep pans (see table for size and quantity).
- \cdot 1/2" thick, foam insulated lid keeps top pan area cold and prevents moisture build-up.
- · 12 1/4" deep cutting board is removable for ease of cleaning.

Shelvina

· Height adjustable stainless steel clips.

Temperature Control

- · Multi-function digital controller with easy to read LED display.
- · Factory preset temperature, 35°F. Temperature setting range from 33°F to 54°F.
- · Audible overheat protection alarm for compressor and condenser coil.

Options

- · NSF certified stainless steel double overshelf.
- · Additional shelving.
- · 3" swivel casters with locks.
- · 3.5" 6" height-adjustable and interchangeable legs.

















Туре	Doors	Capacity	# of Pans	# of Pans	Shelves	Refrigerant	НР	Power	Amps	Crated Weight	Exterior Dimensions		
·ype	D0013	Cu. Ft.	(Тор)	(Drawer)	Uncives	Kenigerani		V-Hz-Ph			L	D	H*
REF	4(DR)	13	1/6x12	1/2x4,1/3x4,1/ 4x2,1/6x2*	-	R-290	1/4+	115-60-1	3.5	368 lbs	47.5"	31.5"	38.5"

DRAWERED SANDWICH PREP. TABLE BACK MOUNTED CONDENSING UNIT



EPBNR2-D4

EPB Series

DIMENSIONAL DATA

	L	47.5 in.	
External Dims.	D	31.5 in.	
	H*	38.5 in.	
Crated Weight	368 lbs.		
Doors/Drawers/	4(DR)		
Max Weight Sup	-		

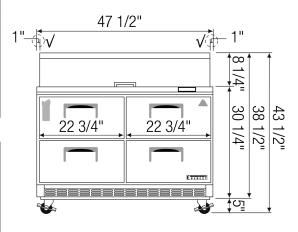
STORAGE DATA

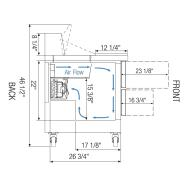
Net Capacity Cu. Ft. 🟲	13
Shelves	-
Barrels	-
20 oz. Bottles	-
12 oz. Bottles	-
12 oz. Cans	-
8" Mugs	-
# of Pans (Top)	1/6x12
# of Pans (Drawer)	1/2x4,1/3x4,1/4x2,1/6x2*
Dividers	-
Trays	-

ELECTRICAL DATA

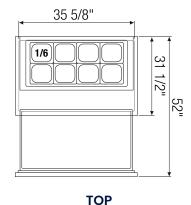
Voltage	115-60-1
Full Load Amperage	3.5A
Feed Wires w/ Ground	3
Cord Length	9ft
NEMA Plug Type	(i) NEMA 5-15P

PLAN VIEW





FRONT SIDE



^{*} Drawer pans not included

REFRIGERATION DATA

Compressor	Back
Refrigerant	R-290
Compressor HP	1/4+
BTU/HR [†]	N/A

KEY

D L H FD SD GD	Lid Half Door D Full Door D Solid Door		R REF F FRZ DUAL DR	Refrigerator Refrigerator Freezer Freezer REF/FRZ Combo Drawer			
		Elevation	Right	Plan	3D	Back	
KC							

ACCESSORIES & OPTIONS

- AJL03-00
- CASA3-01
- OS22-00
- Interchangeable Leg for Caster (Optional)
- 3" Overall Height Caster Assembly (2) Front (2) Rear
- Double overshelf (47" L x 13.5" D x 48" H). Adds 31" of height to unit.